

# 2020 CESQIP QCDR Measure Detail

January 7<sup>th</sup>, 2020



# **Contents**

POST-OPERATIVE HYPOCALCEMIA AFTER THYROIDECTOMY SURGERY	3
PRE-OPERATIVE ULTRASOUND EXAM OF PATIENTS WITH THYROID CANCER	6
RELATED READMISSION FOR ADRENAL RELATED PROBLEMS	9



# Title:

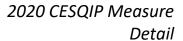
#### POST-OPERATIVE HYPOCALCEMIA AFTER THYROIDECTOMY SURGERY

POST-OPERATIVE HYPOCALCEIVIIA AFTER THYROIDECTOIVIT SURGERY
Number/Code:
CESQIP1
Measure Developer:
CESQIP
Description:
The number or percent of patients with low calcium levels or negligible parathyroid hormone values reported at 30 days or more post-operatively.
Inverse Measure:
Yes
Disclaimer:
These performance measures are not standards and do not establish a standard of medical care.
NQS Domain:
Effective Clinical Care
Measure Type:
Outcome
Meaningful Measure Area:
Preventable Healthcare Harm
Denominator:



All cases of thyroid surgery.

Denominator Exclusions:
None
Numerator:
Cases with low lab values and/or need for replacement designated by "Clinical Concern for Hypoparathyroidism = Yes" present at 30-day post op or any longitudinal period following. Concern for hypoparathyroidism based on excess calcium and/or vitamin D supplementation that is increased in intensity or duration over routine prophylactic supplementation; low calcium and/or PTH levels. Low defined as below lower end of normal value.
Numerator Exclusions:
N/A
Denominator Exceptions:
None
Number of performance rates required for measures:
1 <sup>st</sup> Performance Rate
Risk-Adjusted:
Yes
High Driagitus
High Priority:
Yes
High Priority Type:
Outcome





Proportional Measure:	
Yes	
Continuous Variable:	
No	
Ratio Measure:	
No	




## Title:

### PRE-OPERATIVE ULTRASOUND EXAM OF PATIENTS WITH THYROID CANCER

Number/Code:
CESQIP3
Measure Developer:
CESQIP
Description:
Documentation of use and efficacy of complete pre-operative cervical ultrasound exam in cancer patients.
Inverse Measure:
No
Disclaimer:
These performance measures are not standards and do not establish a standard of medical care.
NQS Domain:
Effective Clinical Care
Measure Type:
Process
Meaningful Measure Area:
Appropriate Use of Healthcare
Denominator:
All patients with diagnosis of thyroid cancer seen preoperative.



Denominator Exclusions:
None
Numerator:
Patients with documented cervical ultrasound exams completed preoperative.
Numerator Exclusions:
N/A
Denominator Exceptions:
Patients whose clinical course demands expedited operative intervention.
Number of performance rates required for measures:
1 <sup>st</sup> Performance Rate
Risk-Adjusted:
No
High Priority:
No
High Priority Type:
N/A
Proportional Measure:
Yes
Continuous Variable:





NI	_
11	( )

**Ratio Measure:** 

No




# Title:

RELATED READMISSION FOR ADRENAL RELATED PROBLEMS
Number/Code:
CESQIP5
Measure Developer:
CESQIP
Description:
Track all surgery related readmissions within 30 days after index surgery where reason for readmission is any of the following:
<ol> <li>Hematoma</li> <li>Adrenal Insufficiency</li> <li>Hypertension</li> <li>Pain</li> <li>Wound Infection</li> <li>Pneumonia</li> <li>Dehydration</li> <li>Respiratory Distress</li> </ol> Inverse Measure:
Yes
Disclaimer:
These performance measures are not standards and do not establish a standard of medical care.
NQS Domain:
Effective Clinical Care
Measure Type:
Outcome



Meaningful Measure Area:
Admissions and Readmissions to Hospitals
Denominator:
All cases of adrenalectomy surgery.
Denominator Exclusions:
None
Numerator:
Patients where readmission within 30 days of index surgery is yes AND reason is an adrenal related problem.
Numerator Exclusions:
N/A
Denominator Exceptions:
None
Number of performance rates required for measures:
1 <sup>st</sup> Performance Rate
Risk-Adjusted:
Yes
High Priority:
Yes
High Priority Type:





O	ıt.	со	m	۵
v	uι	LU		ᆫ

<b>Proportional Mea</b>	asure:
-------------------------	--------

Yes

**Continuous Variable:** 

No

**Ratio Measure:** 

No